

How to draw your face

1. Draw an oval shape





2. Draw a light cross





3. Draw eyes, nose, mouth, and ears





4. Draw front hair






5. Draw back hair





Draw your face here


This book belongs to _____



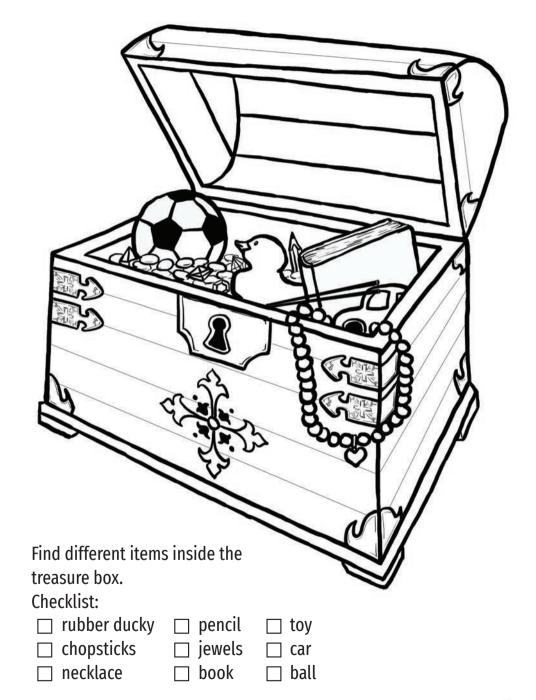
















we couldn't believe what we saw. It was When Teacher Faith opened the book, full of amazing stories!

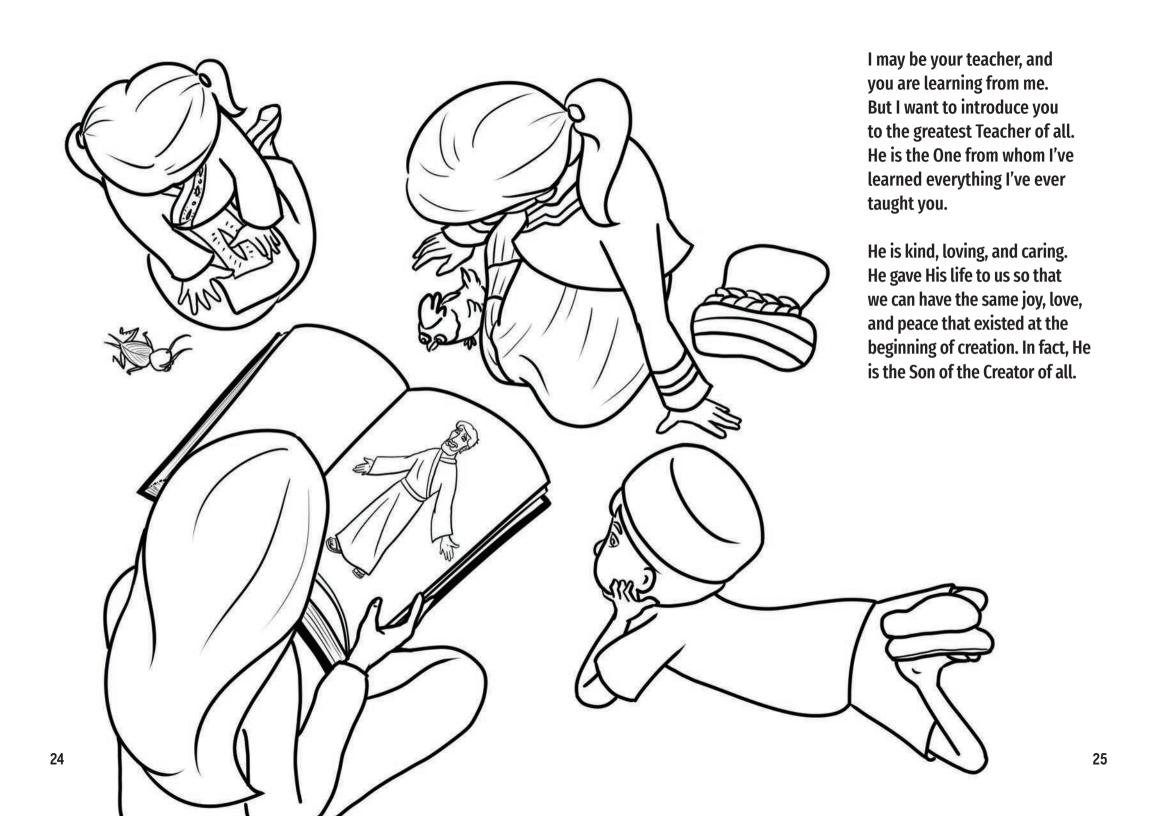



















The Great Teacher loves little children.

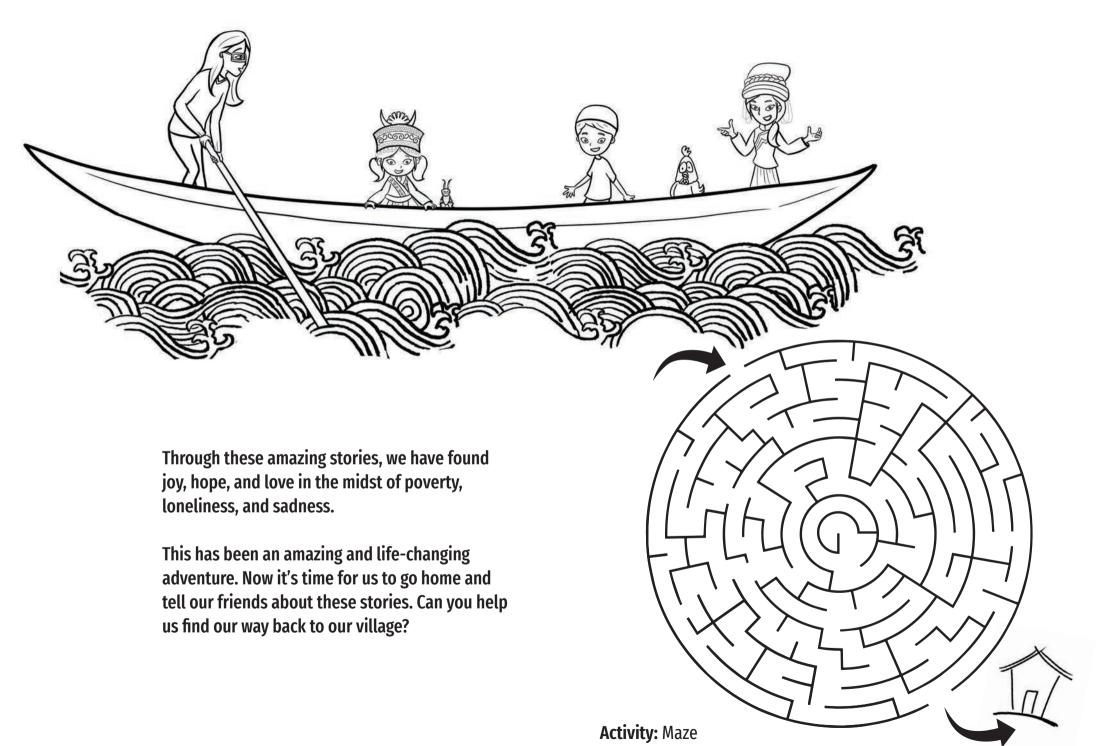
His words give us comfort and strength. "I have told you all this so that you may have peace in Me. Here on earth, you will have many trials and sorrows. But take heart, because I have overcome the world." John 16:33 **Activity:**



Look, an empty grave!

The Great Teacher gave us a promise when He said, "I must be delivered over to the hands of sinners, be crucified, and on the third day be raised again." Luke 24:6-7





Activity:

Connect the dots starting from number 1



Activity:

Can you find 8 differences between these two pictures?







39

Answer Page:

The children on page 30-31 are from the minority groups: Yi, Bai, Hui, Ewenki, Miao, Tibetan, Jino and Naxi.








1 Corinthians 13:4-7

"Love is patient and kind. Love is not jealous or boastful or proud or rude. It does not demand its own way. It is not irritable, and it keeps no record of being wronged. It does not rejoice about injustice but rejoices whenever the truth wins out. Love never gives up, never loses faith, is always hopeful, and endures through every circumstance."



40

